


Let us make snowflakes - teacher guide

Planning

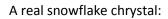
- 10 min Have students work on problems 1 and 2. Then have a whole class discussion about their results.
- 10 min Students look on the internet for images of snowflakes (Google images snowflakes) and work on problems 3 and 4.
 - When students have no internet access, you may want to copy and print page 2 of this teacher guide.
- 20 min Students work on problem 5 and 6 (Students can make a New Year card, poster or a decoration using their designs).
- 5 min Students share their work in class.
- 15 min Choose which of the last three problems you would like to assign.
















source: http://scijinks.jpl.nasa.gov/snowflakes

